The Annual Quality Assurance Report (AQAR) of the IQAC

All NAAC accredited institutions will submit an annual self-reviewed progress report to NAAC, through its IQAC. The report is to detail the tangible results achieved in key areas, specifically identified by the institutional IQAC at the beginning of the academic year. The AQAR will detail the results of the perspective plan worked out by the IQAC. (*Note: The AQAR period would be the Academic Year. For example, July 1, 2012 to June 30, 2013*)

Part - A

AQAR for the year (for example 2014	4-15) 2014-2015				
1. Details of the Institution 1.1 Name of the Institution	E.M.GOPALAKRISHNA KONE YADAVA WOMEN'S COLLEGE				
1.2 Address Line 1	THIRUPPALAI				
Address Line 2	MADURAI-14				
City/Town	MADURAI-14				
State	TAMIL NADU				
Pin Code	625014				
Institution e-mail address	principal@emgywomenscollege.ac.in				
Contact Nos.	a) 0452 – 2681247 b) 98421- 42677				
Name of the Head of the Institution:	Dr.(Mrs.). R. Poovazhaki				
Tel. No. with STD Code:	0452-2681247				

Mobile:

98421 - 42677

Name of the IQAC Co-ordinator:

Mobile:

1.Mrs. S.Krishnammal

2.Mrs.P.Bagyalakshmi

1.9487708168 2.7373039020

IQAC e-mail address:

1. krishnammals2014@gmail.com 2.anuuna22@gmail.com

TNCOGN10409

EC/52/RAR/64

1.3 NAAC Track ID

(For ex. MHCOGN 18879)

OR

1.4 NAAC Executive Committee No. & Date:

(For Example EC/32/A&A/143 dated 3-5-2004. This EC no. is available in the right corner- bottom of your institution's Accreditation Certificate)

www.emgywomenscollege.ac.in

28.3.2010

1.5 Website address:

Web-link of the AQAR:

http://emgywomenscollege.ac.in/iqac/aqar

For ex. http://www.ladykeanecollege.edu.in/AQAR2012-13.doc

1.6 Accreditation Details

S1 No	Cuele	Grada	CGPA	Year of	Validity
Sl. No.	Cycle	Grade	COPA	Accreditation	Period
1	1 st Cycle	B++		2003	5 years
2	2 nd Cycle	А	3.17	2010	5years
3	3 rd Cycle				
4	4 th Cycle				

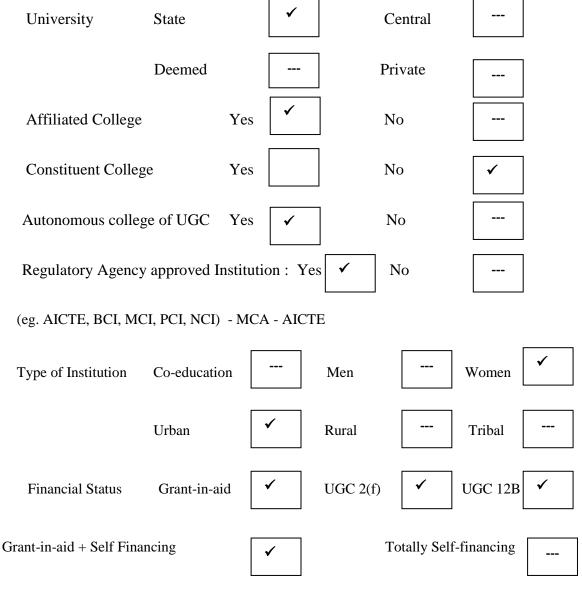
1.7 Date of Establishment of IQAC : DD/MM/YYYY

19/01/2004

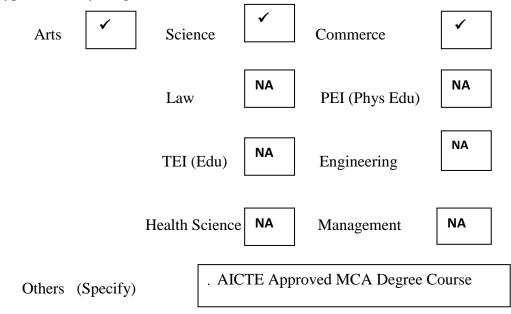
1.8 Details of the previous year's AQAR submitted to NAAC after the latest Assessment and Accreditation by NAAC ((*for example AQAR 2010-11submitted to NAAC on 12-10-2011*)

SSR submitted to NAAC on May 2009, peer – team visit on 25^{th} and 26^{th} Feb. 2010 (i)AQAR (2010 – 2011) - submitted to NAAC on 20/10/2011 (DD/MM/YYY) (ii)AQAR (2011 – 2012) - submitted to NAAC on 30/09/2012 (DD/MM/YYY) (iii)AQAR(2012 – 2013) - submitted to NAAC on 30/10/2013 (DD/MM/YYY) (iv)AQAR(2013 – 2014) - submitted to NAAC on 09/01/2015 (DD/MM/YYY) (v)AQAR (2014 – 2015) - submitted to NAAC on 07/10/2015 (DD/MM/YYY)

1.9 Institutional Status



1.10 Type of Faculty/Programme

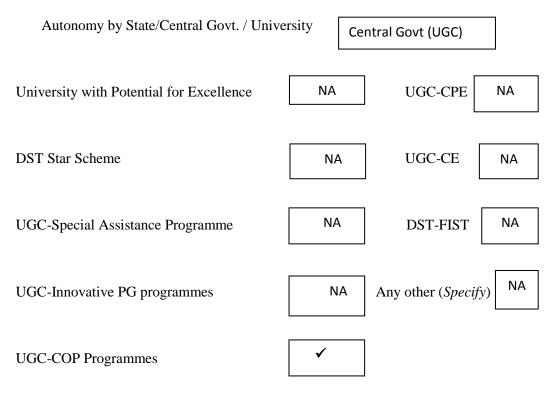


1.11 Name of the Affiliating University (for the Colleges)

Madurai Kamaraj University (MKU)

1.12 Special status conferred by Central/ State Government-

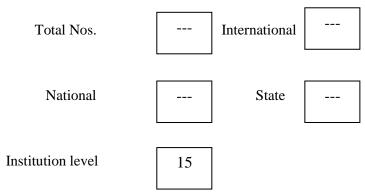
✓ UGC/ CSIR/ DST/ DBT/ICMRetc



2. IQAC Composition and Activities

2.1 No. of Teachers	11		
2.2 No. of Administrative/Technical staff	4		
2.3 No. of students	2		
2.4 No. of Management representatives	1		
2.5 No. of Alumni	2		
2. 6 No. of any other stakeholder and Community representatives	1		
2.7 No. of Employers/ Industrialists	1		
2.8 No. of other External Experts	2		
2.9 Total No. of members	24		
2.10 No. of IQAC meetings held	2		
2.11 No. of meetings with various stakeholders:	No. 7	Faculty	2
Non-Teaching Staff	Students 1		
	Alumni 1	Others	3
		·	
2.12 Has IQAC received any funding from UGC da	uring the year? Yes	✓ No	
If yes, mention the amount	3 Lakhs		

- 2.13 Seminars and Conferences (only quality related)
 - (i) No. of Seminars/Conferences/ Workshops/Symposia organized by the IQAC



(ii) Themes

- ✤ Awareness programme on latest trends and developments in research are organized by the respective departments.
- ICT Enabled training programme on "Google Application for Education".
- ✤ E-Content development programme for the faculty.

2.14 Significant Activities and contributions made by IQAC

- 1. In the beginning planning is chalked out for the entire year.
- 2. Organizing Staff training programme.
- 3. Monitoring and implementing the activities of various cells.
- 4. Review of activities at the year end.

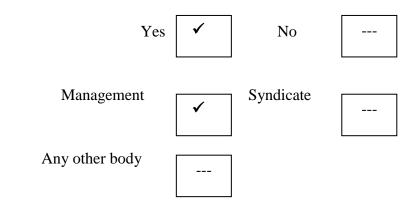
2.15 Plan of Action by IQAC/Outcome

The plan of action chalked out by the IQAC in the beginning of the year towards quality Enhancement and the outcome achieved by the end of the year.

Plan of Action	Achievements
1. To construct first floor for Hostel.(UGC Fund)	1. Completed.
2. To construct six new classrooms. (UGC Fund)	2. Completed.
3. To apply for M.Phil Commerce course	3. Applied for M.Phil Commerce Course.
4. To convert a section of B.Sc Information Technology into B.Sc Computer Science.	4. Conversion was completed
5. To Revise the syllabus for M.Phil Mathematics, M.Sc Physics and MCA	5. Completed.
6.To initiate the development of e- mail ID for all staff and students.	6. E-mail ID for all staff and students created using Google Education Apps.
7. To conduct on line examination through Google Apps for Education.	7. Yet to be done.
8. To submit the proposal for colleges with Potential for Excellence under XII plan.	8. Proposal is submitted.
9. To install Honey Bee Boxes in the College Campus.	9. Boxes were kept.
10. To install Sanitary Napkin Destroyer.	10. Installed.
11. To enhance Computer Lab.	11. Enhanced computer lab with the purchase of additional 60 computers.
12. To organize State Level Science Expo.	12. State Level Science Expo was organized.
13. To declare college premises as Plastic Free Zone.	13. Plastics were collected and handed over to SHG for laying plastic roads.

14.To submit proposal to UGC for 100 bedded Sports Hostel.	14. Proposal is submitted.
15. To install ATM within the campus for the benefit of students.	15. ATM was installed.
16. To Enhance Zoology Lab.	16. Zoology lab was enhanced with the purchase of apparatus and specimen.
17. To send SMS to the parents informing about students attendance.	17. Parents were informed with SMS about the attendance of their wards.
18. To provide Dormitory type bed for hostel students.	18. Hostel students were provided with 60 dormitory beds.
19. To issue Genuineness Certificate on online.	19. Process is ongoing.
20. To Collect online feedback.	20. The feedback was collected manually. Online feedback is yet to be collected through Google Apps.
21. To introduce INFLIBNET centre.	21.Yet to be done.
22. To introduce Women study centre.	22.Yet to be done.
23. To extend library building and non residential centre.	23.Yet to be done.
24. To publish students prayer messages.	24. Students prayer messages were compiled and published in Annual Magazine.
25. To recruit the vacancy position of faculty.	25. Ten Assistant professors were appointed.
26. Plan to raise the number of books in the library.	26. Additional books were purchased.

2.15 Whether the AQAR was placed in statutory body



Provide the details of the action taken

1. Action planned -26	
2. Carried out – 21	
3. Yet to be done -5	

Criterion – I

I. Curricular Aspects

Level of the Programme	Number of existing Programmes	Number of programmes added during the year	Number of self- financing programmes	Number of value added / Career Oriented programmes
PhD				
M.Phil	1		1	
PG	7	1	8	
UG	17		12	
PG Diploma	1		1	
Advanced	2			2
Diploma				
Diploma	5			2
Certificate	12	1		2
Others				
Total	45	2	22	6
Interdisciplinary				
Innovative &	4			
Self				
Development				

1.1 Details about Academic Programmes

1.2 (i) Flexibility of the Curriculum:

✓ CBCS / Core/ Elective option / Open options

(ii) Pattern of programmes:

Pattern	Number of programmes
Semester	26
Trimester	
Annual	21

1.3 Feedback from stakeholders* (<i>On all aspects</i>)	Alumni	✓ Parents	\checkmark
	Employers	Students	\checkmark
Mode of feedback :	Online	Manual	✓
	Co-operation	ng schools (for PEI)	

*Please provide an analysis of the feedback in the Annexure

1.4 Whether there is any revision/update of regulation or syllabi, if yes, mention their salient aspects.

Yes,

1. Once in three years revision is done for all subjects of all courses.

2. Also revision is done for subjects whenever necessity arises.

1.5 Any new Department/Centre introduced during the year. If yes, give details.

NIL

Criterion – II

2. Teaching, Learning and Evaluation

2.1 Total No. of permanent	Total	Asst. Professors	Associate Professors	Professors	Others
faculty	158	147	11		

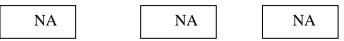
2.2 No. of permanent faculty with Ph.D.

19

2.3 No.	of Faculty Positi	ons Recruited	(R) and Vac	ant (V) during the ye	ear

Asst.		Assoc	iate	Profe	ssors	Other	S	Total	
Profe	ssors	Profes	sors						
R	V	R	V	R	V	R	V	R	V
10	11							10	11

2.4 No. of Guest and Visiting faculty and Temporary faculty



2.5 Faculty participation in conferences and symposia:

No. of Faculty	International level	National level	State level
Attended	1	4	11
Presented	8	20	3
Resource			
Persons			

2.6 Innovative processes adopted by the institution in Teaching and Learning:

- Conducted a lecture on "e-content development" to all the teaching faculty members on 22.07.14.
- Feed back analysis is done by the students and their suggestions are carried out.
- ✤ E-mail ID were created for all staff and students through Google Apps.
- 2.7 Total No. of actual teaching days during this academic year

185

* Attach the Academic Calendar of the year as Annexure.

2.8 Examination/ Evaluation Reforms initiated by the Institution (for example: Open Book Examination, Bar Coding, Double Valuation, Photocopy, Online Multiple Choice Questions)

Open Book Assignment, Bar coding, Photocopy and supplementary examination.

Single valuation for UG and PG, double valuation for M.Phil.

Online payment of Examination fees.

- 2.9 No. of faculty members involved in curriculum restructuring/revision/syllabus development as member of Board of Study/Faculty/Curriculum Development workshop
- 2.10 Average percentage of attendance of students

86.75	

2.11 Course/Programme wise Distribution of pass percentage:

	Total no.			Division		
T'de of de Dassaures	of			(UG)		
Title of the Programme	students	Distinct	I %	II %	III %	Pass
	appeared	-ion %				%
1.B.A.Tamil	36	5.9%	91.2%	2.9%		94%
2.B.A. English (Regular)	79		17.9%	73%	8.97%	99%
3.B.A. English (Self Finance)	72		11.43%	68.57%	20%	97%
4.B.A. History(Tamil)	29		40.74%	59.26%		93%
5B.A. History(English)	27		34.62%	65.38%		96%
6.Zoology	36	16.13%	80.65%	3.23%		86%
7.B.Com (Regular)	68		32.81%	59.38%	7.81%	94%
8.B.Com(Self Finance)	62		40.68%	52.54%	6.78%	95%
9.B.Com(Computer	101	1.05%	81.05%	17.89%		94%
Application)						
10.B.Sc. Maths(Regular)	63	49.18%	50.82%			97%
11.B.Sc. Maths(Self Finance)	65	44.06%	55.93%			91%
12.B.B.A.	54		62.75%	37.25%		94%
13.B.Sc.Computer Science	44	11.63%	83.72%	4.65%		98%
14.B.Sc I.T	98	3.16%	94.74%	2.11%		97%
15B.Sc.Physics	44	24.39%	75.61%			93%
16.B.Sc.Nutrition&Dietetics	19		100%			89%
17.BCA	43	2.38%	90.48%	7.14%		98%
18.B.Sc.Chemistry	29	17.24%	68.97%	13.79%		100%
		PG				
1.M.Sc Maths	21	16.67%	77.78%	5.56%		86%
2.M.Sc I.T	12	75%	25%			100%
3.MCA	45	11.91%	88.09%			93%
4.M.A.English	19		63.16%	36.84%		100%
5.M.Com(CA)	30	3.45%	96.55%			97%
6.M.Sc.Physics	13	30.77%	69.23%			100%

2.12 How does IQAC Contribute/Monitor/Evaluate the Teaching & Learning processes :

a) IQAC contribute by organizing orientation and faculty development programme for the newly recruited staff .

b) ICT enabled teaching was adopted for the enhancement of teaching process.

c) Teaching and Learning cell of IQAC monitored and evaluated the teaching, skill of individual faculty members for all the departments using 3 point scale parameters by way of feedback from students.

2.13 Initiatives undertaken towards faculty development 10

Faculty / Staff Development Programmes	Number of faculty benefitted
Refresher courses	2
UGC – Faculty Improvement Programme	
HRD programmes	
Orientation programmes	1 (46 Fresh staff are benefitted)
Faculty exchange programme	
Staff training conducted by the university	
Staff training conducted by other institutions	1
Summer / Winter schools, Workshops, etc.	6
Others	

2.14 Details of Administrative and Technical staff

Category	Number of Permanent Employees	Number of Vacant Positions	Number of permanent positions filled during the Year	Number of positions filled temporarily
Administrative Staff	73	13	0	1
Technical Staff	8			

Criterion – III

3. Research, Consultancy and Extension

3.1 Initiatives of the IQAC in Sensitizing/Promoting Research Climate in the institution

- 1. The Management gives Rs1000 per month as an increment for getting Ph.D.
- The Staff is motivated to attend Seminars, conferences, Workshops and they are encouraged to present papers and to do Minor Research projects.

3.2 Details regarding major projects

	Completed	Ongoing	Sanctioned	Submitted
Number				
Outlay in Rs.				
Lakhs				

3.3 Details regarding minor projects

		Completed	Ongoing	Sanctioned	Submitted
Number		1	2	2	
Outlayin	Rs.		3,30,000		
Lakhs					

3.4 Details on research publications

	International	National	Others
Peer Review Journals	05		
Non-Peer Review Journals			
e-Journals	04		
Conference proceedings	08	22	03

3.5 Details on Impact factor of publications:

Average

Range	
-------	--

--- h

h-index --- No

Nos. in SCOPUS ----

Nature of the Project	Duration Year	Name fund Ager	ing	Total grant sanctioned	Received			
Major projects			<u> </u>					
Minor Projects	2	UG	С	4,70,000	3,30,000			
Interdisciplinary Projects								
Industry sponsored								
Projects sponsored by the University/ College								
Students research projects (other than compulsory by the University)								
Any other(Specify)								
Total				4,70,000	3,30,000			
3.30.000 3.7 No. of books published i) With ISBN No. Chapters in Edited Book						;		
3.8 No. of University Depar	ii) Without I tments receiv		 from					
	UGC	-SAP		(CAS			
	DST-	FIST]	DPE			
DB	Γ Scheme/fu	nds						
3.9 For colleges Autor	nomy/ UGC		84,81	,736	CPE	0		
DB	Γ Star Schem	ne	0	IN	ISPIRE	0		
	CE		0	Any other	(specify)	0		

3.6 Research funds sanctioned and received from various funding agencies, industry and other organisations

3.10 Revenue generated through consultancy

Rs. 2,660.00

3.11 No. of conferences organized by the Institution

Level	International	National	State	University	College
Number		2			
Sponsoring		UGC			
agencies		Autonomous			
		Grant			

3.12 No. of faculty served as expen	ns	07				
3.13 No. of collaborations	International		National		Any other	5
3.14 No. of linkages created during	11					
3.15 Total budget for research for	current year in la	khs :				

From funding	agency
--------------	--------

From Management of University/College

 1

Total

3.16 No. of patents received this year

Type of Patent		Number
National	Applied	
Inational	Granted	
International	Applied	
International	Granted	
Commercialised	Applied	
Commercianseu	Granted	

3.17. No. of research awards/ recognitions received by faculty and research fellows Of the institute in the year

Total	International	National	State	University	Dist	College
4				4		

3.18 No. of faculty from the Institution who are Ph. D. Guides	1]
and students registered under them	11	

3.19 No. of Ph.D. awarded by faculty from the Institution



28

3.20 No. of Research scholars receiving the Fellowships (Newly enrolled + existing ones)

		8		r ~ (= · • · · ·		
JRF		SR	F			
Project Fellows		Any oth	ner			
3.21 No. of students Partici	pated i	in NSS e	vents:			
University level	420	State le	evel			
National level		Interna	tional level			
3.22 No. of students partic University level National level	ipated	State 1				
3.23 No. of Awards won in	n NSS:				_	
University level		State 1	evel			
National level		Intern	ational level			
3.24 No. of Awards won in University level National level	State 1		evel			
3.25 No. of Extension act	ivities	organiz	zed			
University forus	m		College f	orum	51	
NCC			NSS		28	

Any other

3.26 Major Activities during the year in the sphere of extension activities and Institutional Social Responsibility

1. We undertake social responsibility by conducting consultancy and Extension activities in various schools and in public places. As a part of consultancy services, our faculty provided their expertise to the school students. They handled Practical classes in science subjects, taught the ways and means to learn English Grammar easily, enlightened the school girls about Nutritional problems during adolescence and how to manage such problems. We also created awareness about the harmful toxicants mixed in various consumer products.

2. By way of extension activities to the public, we created awareness among the women folk about the judicial remedies available under Indian penal code for women harassment. Water sanitation and hygiene were inculcated in the minds of public. We provided the technique of mushroom cultivation and preparatory steps for vermin compost for the upliftment of villagers. We created Awareness on Dengue Fever for the school students.

3. 76 volunteers donated blood through NSS and RRC. We received the shield for donating blood from Government Rajaji Hospital, Madurai.

4. Voters Awareness program was conducted.

5. Received outstanding Platinum Zone Award from the Indian Association for the Blind towards the contribution of highest amount for the benefit of visually challenged people.

Criterion – IV 4. Infrastructure and Learning Resources

4.1 Details of increase in infrastructure facilities:

Facilities	Existing	Newly created	Source of Fund	Total
Campus area	94132283 (Sq. ft)			
Class rooms	68	8	Management	76
Laboratories	12		Management	12
Seminar Halls	2		Management	2
No. of important equipments purchased $(\geq 1-0 \text{ lakh})$ during the current year.	0	0	Management	0
Value of the equipment purchased during the year (Rs. in Lakhs)	462160	315162	Management	777322
Others	547500	615485	Management	1162985

4.2 Computerization of administration and library

- Administrative office, COE office and Library are automated.
- For Library (AUTOLIB) is used.

4.3 Library services:

	Existing		Newly added		Total	
	No.	Value	No.	Value	No.	Value
Text Books	4777	1724000	3012	867174	7789	2591174
Reference Books	1268	617000	228	136800	1496	753800
e-Books						
Journals	163	227000	72	68824	235	295824
e-Journals						
Digital Database						
CD & Video	25		26		51	
Others (specify)						

4.4 Technology up gradation (overall)

	Total Comput -ers	Comp uter Labs	Internet	Browsing Centres	Comput -er Centres	Offi ce	Depart- ments	Others
Existing	288	222	1	15	11	8	17	14
Added								
Total	288	222	1	15	11	8	17	14

4.5 Computer, Internet access, training to teachers and students and any other programme for technology up gradation (Networking, e-Governance etc.)

Computer Training is given to newly recruited faculty.

Internet Access is available in all the departments, Computer Laboratories and in the Office.

Computer Training is given to students by way of including computer subject in the curriculum of all the departments.

4.6 Amount spent on maintenance in lakhs :

- i) ICT
- ii) Campus Infrastructure and facilities
- iii) Equipments
- iv) Others

----15,75,970 ----9,60,569

25,36,539

Total :

Criterion – V 5. Student Support and Progression

5.1 Contribution of IQAC in enhancing awareness about Student Support Services

- ✤ Number of events conducted by the institute to the students -22
- ✤ Number of students participated in various events 1014

5.2 Efforts made by the institution for tracking the progression

- i) Number of events attended by the students outside the college premises -71
- ii) Prizes won from outside -55

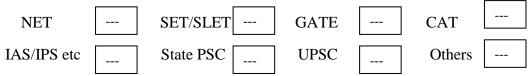
5 2(a) Total Number of students	UG	PG	Ph. D.	Others(M	.Phil)	Total
5.3(a)Total Number of students	0770	070		10		41.50
	3770	373		10		4153
		1 1				
(b) No. of students outside the stat	te		0			
(b) ito: of students outside the stu	le		0			
(c) No. of international students			2			
Men No % Wor	nen			No	%	
	nen			0.	.048%	
0						
General \$13 STLanderPhysically	B 777all	Genera	ul \$0 6	SThis 2006	Ph∳sic	T 05A
Challenged					ally	
					Challe	
1000 110 0010 5	0771	074	10.6	07.00	nged	41.50
1033 413 2318 7	3771	974	406	2766	7	4153
Demand ratio : 20.73%			Dropou	ıt:2.7%		
			-			

5.4 Details of student support mechanism for coaching for competitive examinations (If any)

Revised Gu	1.National Eligiblity Test(NET)2.State eligibility Test(SET)	Page 22
	3.Entry in Service	

No. of students beneficiaries 120

5.5 No. of students qualified in these examinations



5.6 Details of student counselling and career guidance

- 1. Every Friday Counselling is given by professional counsellers.
- 2. Tutor ward system is functioning. Tutor meets wards once in a month and gives guidance and counselling to the students.
- 1. No. of students benefitted 75
- 2. No. of students benefitted 3800
- 5.7 Details of campus placement

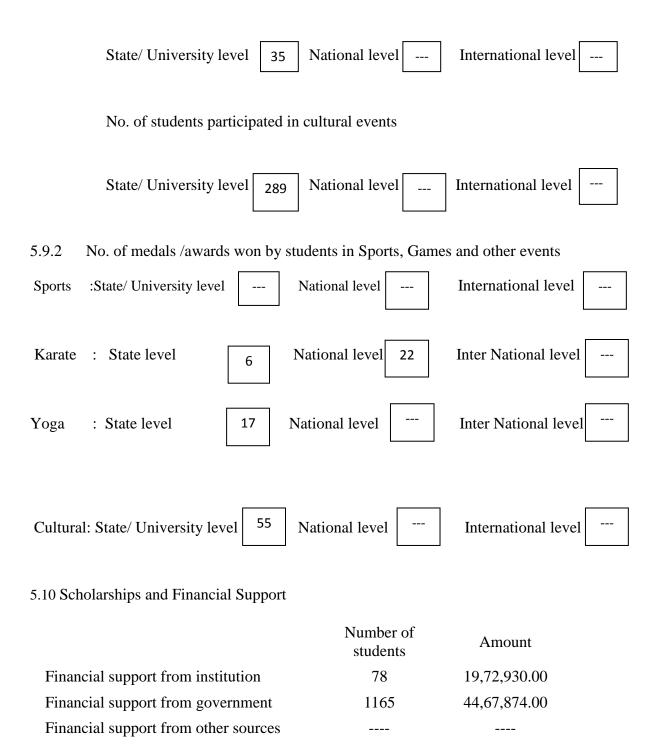
	Off Campus		
Number of Organizations Visited	Number of Students Participated	Number of Students Placed	Number of Students Placed
2	116	32	44

5.8 Details of gender sensitization programmes

✤ 4 Programmes were conducted by the Women's cell

5.9 Students Activities


5.9.1 No. of students participated in Sports, Games and other events



Number of students who received

International/ National recognitions

Student organised / initiatives 5.11



Criterion – VI

6. Governance, Leadership and Management

6.1 State the Vision and Mission of the institution

1. Our college motto is "Women Empowerment - Family Enlightenment"

By educating women we educate the whole family.

2.To provide education to the underprivileged viz. educationally, socially and economically backward women folk and to provide value added education with the main focus on building a strong and healthy society.

6.2 Does the Institution has a management Information System

Yes

6.3 Quality improvement strategies adopted by the institution for each of the following:

6.3.1 Curriculum Development

1. Once in three years revision is done for all subjects of all courses.

2. Also revision is done for subjects whenever necessity arises.

3. Feedback on curriculum is collected from the students and analysed for the revision of future curriculum.

6.3.2 Teaching and Learning

Rev	*	Induction Training, Spoken language and Computer classes were arranged for the newly recruited staff.	Page
	*	ICT enabled teaching, remedial classes, entry level test, bridge course	

25

6.3.3 Examination and Evaluation

 Conduct of Internal test, Continuous Internal assessment and supplementary Examination.

6.3.4 Research and Development

- Awareness programme on latest trends and developments in research are organized by the respective departments.
- 6.3.5 Library, ICT and physical infrastructure / instrumentation
 - ✤ Library is automated
 - New trends in technology are introduced through workshop and seminar.
- 6.3.6 Human Resource Management
 - A well established HR team manages, Human Resource of the college. It is responsible for the attraction, selection, training, assessment, and rewarding of employees.
- 6.3.7 Faculty and Staff recruitment
 - According to the demand, faculty and staff are recruited through selection panel.
- 6.3.8 Industry Interaction / Collaboration
- B.B.A., Chemistry, Zoology, Nutrition &Dietetics, Computer Science, Tamil and History students periodically visit industries, hospitals, and historical places relevant to their subjects.

6.3.9 Admission of Students

• Admission is done by the committee formed according to the Government guidelines.

6.4 Welfare schemes for

Teaching Non teaching	P.F, E.S.I, YOGA , Free Medical Check Up PF, E.S.I, YOGA, Free Medical Check Up
Students	Safety Insurance, Central ,State Government scholarship, Education loan facilities are available

6.5 Total corpus fund generated	4,38,72	.8		
l				
6.6 Whether annual financial audit has been don	e Yes		No	

6.7 Whether Academic and Administrative Audit (AAA) has been done?

Audit Type	Ех	ternal	Internal	
	Yes/No	Agency	Yes/No	Authority
Academic	Yes	External Subject Experts	yes	principal
Administrative	yes	Joint Director of collegiate education, Madurai		

6.8 Does the University/ Autonomous College declare results within 30 days?

✓

For UG Programmes Yes No

For PG Programmes	Yes	✓	No	

6.9 What efforts are made by the University/ Autonomous College for Examination Reforms?

A revised fee with reference to MK University Fees Structure is implemented for Invigilation, evaluation for both theory and practical examinations.

6.10 What efforts are made by the University to promote autonomy in the affiliated/constituent colleges?

➢ Not Applicable.

6.11 Activities and support from the Alumni Association

> Two Meetings were conducted for students.

6.12 Activities and support from the Parent – Teacher Association

➤ Two Meetings were conducted.

The suggestions like - to ply more buses for students coming from outskirts and to construct more rooms in the hostel.

6.13 Development programmes for support staff

- Send off party was arranged to the retiring non- teaching staff(1)
- ➢ Diwali gifts were given to the Sub- Staff
- ➤ Health awareness programme was arranged
- ➤ Staff tour was arranged

6.14 Initiatives taken by the institution to make the campus eco-friendly

- Plastics were collected and handed over to SHG for laying plastic roads.
- Bio-degradable and Non bio-degradable wastes are separated.

Criterion – VII

7. Innovations and Best Practices

7.1 Innovations introduced during this academic year which have created a positive impact on the functioning of the institution. Give details.

1. Certificate course is started by all the departments.

2. Certificate course in Gandhian Thought for I year and Diploma Course in Gandhian Thought for II year are conducted every year.

3. The college has received the "Overall Shield" for larger participation in Gandhian Thought Examination among all colleges affiliated to MKU and the college has been receiving the shield continuously for the past five years.

4. Community College is started. It offered Tailoring Course for public and students

5. Training Programme in Folk Arts and Classical dance are given. College has been receiving the Overall shield for the past three years in the Youth Festival organized by Madurai Kamaraj University.

6. Inter Religious prayers are conducted in the assembly.

7. Self development courses like two wheeler, four wheeler, tailoring and beautician course training are given.

8. Yoga practice is given for hostel students regularly. We received best performer award for Yoga from the District Collector, Madurai on the celebrations of Independence day and Republic day.

9. We are the recipient of Blood Donation award from Govt. Rajaji Hospital every year.

7.2 Provide the Action Taken Report (ATR) based on the plan of action decided upon at the Beginning of the year

Plan of Action	Achievements
1. To construct first floor for Hostel.(UGC Fund)	1. Completed.
2. To construct six new classrooms. (UGC Fund)	2. Completed.
3. To apply for M.Phil Commerce course	3. Applied for M.Phil Commerce Course.
4. To convert a section of B.Sc Information Technology into B.Sc Computer Science.	4. Conversion was completed
5. To Revise the syllabus for M.Phil Mathematics, M.Sc Physics and MCA	5. Completed.
6.To initiate the development of e- mail ID for all staffs and students.	6. E-mail for all staffs and students created using Google Education Apps.
7. To conduct on line examination through Google Apps for Education.	7. Yet to be done.
8. To submit the proposal for colleges with Potential for Excellence under XII plan.	8. Proposal is submitted.
9. To install Honey Bee Boxes in the College Campus.	9. Boxes were kept.
10. To install Sanitary Napkin Destroyer.	10. Installed.
11. To enhance Computer Lab.	11. Enhanced computer lab with the purchase of additional 60 computers.
12. To organize State Level Science Expo.	12. State Level Science Expo was organized.
13. To declare college premises as Plastic Free Zone.	13. Plastics were collected and handed over to SHG for laying plastic roads.
14. To submit proposal to UGC for	14. Proposal is submitted.

100 bedded Sports Hostel.	
15. To install ATM within the campus for the benefit of students.	15. ATM was installed.
16. To Enhance Zoology Lab.	16. Zoology lab was enhanced with the purchase of apparatus and specimen.
17. To send SMS to the parents informing about students attendance.	17. Parents were informed with SMS about the attendance of their wards.
18. To provide Dormitory type bed for hostel students.	18. Hostel students were provided with 60 dormitory beds.
19. To issue Genuineness Certificate on online.	19. Process is ongoing.
20. To Collect online feedback.	20. The feedback was collected manually. Online feedback is yet to be collected through Google Apps.
21. To introduce INFLIBNET centre.	21.Yet to be done.
22. To introduce Women study centre.	22.Yet to be done.
23. To extend library building and non residential centre.	23.Yet to be done.
24. To publish students prayer messages.	24. Students prayer messages were published in Annual Magazine.
25. To recruit the vacancy position of faculty.	25. Ten Assistant professors were appointed.
26. Plan to raise the number of books in the library.	26. Additional books were purchased.

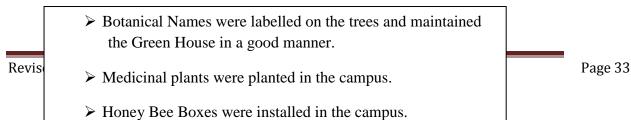
7.3 Give two Best Practices of the institution (*please see the format in the NAAC Self-study Manuals*)

i) Moral Values are inculcated by way of conducting Certificate courses in Gandhian Thought and weekly prayer in the assembly. Certificate courses in Gandhian Thought for I year and Diploma Course in Gandhian Thought for II year are conducted every year. The college has received the "Overall Shield" for larger participation in Gandhian Thought Examination among all colleges affiliated to MKU and the college has been receiving the shield continuously for the past five years. We received outstanding Platinum Zone Award from the Indian Association for the Blind towards the contribution of highest amount for the benefit of visually challenged people. Prayer is conducted on every Friday. The prayer begins with solemn Song 'Ragupathy Ragava Raja Ram' and it is followed by Inter Religious prayer. The weekly news is read both in Tamil and English. Then comes the vital information on an important personality who has achieved success by sheer hard work. The General Knowledge of the students is also checked by a Quiz consisting nearly ten Questions. Tongue Twister is a hilarious entertainment to the students. Each discipline takes its turn every week and tries their utmost to prove their competence. All these are compiled and published in the college magazine.

ii). Physical development of students are practised by way of Yoga and self development courses. The Hostel Students are given Yoga Coaching and they do Yoga Practice daily in the morning. We received best performer award for Yoga from the District Collector, Madurai on the celebrations of Independence day and Republic day. Self development courses like two wheeler, four wheeler, beautician and tailoring were conducted.

*Provide the details in annexure (annexure need to be numbered as i, ii,iii)

7.4 Contribution to environmental awareness / protection



7.5 Whether environmental audit was conducted?

✓	No	
---	----	--

Yes

7.6 Any other relevant information the institution wishes to add. (for example SWOT Analysis)

S- Stands for remarkable Women Student Strength, Sense of belongingness exists at all levels.

W- Stands for need of Research.

O – Stands for the opportunities provided by the institution to the students to develop their over all Personality through Self Development programmes, and Value Based Courses.

T – Stands for Retention of efficient Staff in the self finance stream and Emerging the rural students as employable graduates.

8. Plans of institution for next year

- 1. To initiate NAAC Re-accreditation third cycle process.
- 2. To apply for new courses M.Phil (Tamil),M.Phil (History), and B.Com (Professional accounting).

Page 34

3. Extension of Library.

	19. Issue of Online Genuineness Certificate.	
	20. More number of Campus Placements must be arranged.	
Revis	21. Planned to introduce INFLIBNET centre.	Page 35
	22. Planned to introduce Women Study Centre.	

Name S.Krishnammal

Jinhamod At

Name : P.Bagyalakshmi

P. Bagyalaushmi

Signature of the Coordinators of IQAC

Name :Dr.(Mrs.)R.Poovazhaki

party

Signature of the Chairperson, IQAC

Annexure I

I) <u>2.7 College Calendar</u>

Page 36

I SEMESTER

Month	Year		Working Days
June	2014		9
July	2014		22
Aug	2014		17
Sep	2014		23
Oct	2014		19
Nov	2014		2
		Total	92

II SEMESTER

Month	Year	Working Days
Dec	2014	19
Jan	2015	16
Feb	2015	20
Mar	2015	22
Apr	2015	16
	Total	93

Date	Day	JUNE 2013 Events	No. of Working Days
1	Sat	trail of the second of the second	Mo. M. China
2	Sun		-
3	Mon	The second s	-
4	Tue	Aut. Professor in	Amerit - man
5	Wed	times in relationships in Larray	an inda V anta
6	Thur	A S. S. S. S. Salaman in Frank	
7	Fri	The second se	HIN YES C REAL
8	Sat		and the second second
9	Sun	Contraction of the second second	
10	Mon	and the second s	un in the second
11	Tue	And a state of the state of the	Mrs. Mr. Chippe
12	Wed	alors a makes by adde	May + farmer
13	Thur	TOTA IN THE OWNER THE PARTY	and - man
14	Fri	setted of contract the Profession	La render
15	Sat	Sector Sector Sector Sector	-
16	Sun		-
17	Mon	Personal Paral Provide State	N CONTRACTOR
18	Tue	brow or endominant ave	
19	Wed	and the second second second	Max N. The M.
20	Thur	College Reopening	1
21	Fri		2
22	Sat		-
23	Sun	Capacity, Manhaw In Fast	Marc D. Nancy
24	Mon	Super or contract and a superior	3 200
25	Tue	noticiti entrest	
26	Wed	in the second second second	5
27	Thur		6
28	Fri	Tutorial Counselling	7
29	Sat		
30	Sun	a the second	Marine Company
FIRE		No. of Working Dave	7
	N.F. N.	No. of Working Days	1

JULY 2013			
Date	Day	Events	No. of Working Days
1	Mon		8
2	Tue.		9
3	Wed		10
4	Thur		11
5	Fri	1	12
6	Sat		
7	Sun	Asutors Advanced as	
8	Mon		13
9	Tue	White and a country white	14
10	Wed	Iddate Rom (Removed)	15
11	Thur	A COLORED OF COLORED O	16
12	Fri		17
13	Sat	and the second se	1901.240.7
14	Sun		
15	Mon		18
16	Tue	AMC ACCURATE AND A	19
17	Wed	1.1	20
18	Thur		21
19	Fri		22
20	Sat	- Max concern Dard	10 D 204 1
21	Sun		
22	Mon		23
23	Tue	a summer and a start set of the	24
24	Wed	Tubble Compating	25
25	Thur		26
26	Fri	Tutorial Counselling	27
27	Sat	The sear Costanting	2.424
28	Sun	and the second se	26 . 33
29	Mon		28
30	Tue		29
31	Wed		30
		No. of Working Days	23

AUGUST 2013				
Date	Day	Events	No. of Working Days	
1	Thur		31	
2	Fri	10	32	
3	Sat		10 2	
4	Sun	STREET, STREET		
5	Mon		33	
6	Toe		34	
7	Wed	1.	35	
8	Thur		36	
9	Fri	Id-UI-Fittr (Ramzan)	and the state	
10	Sat	10	37	
11	Sun			
12	Mon		38	
13	Tue	No. of the second s	39	
14	Wed	A Description of the second	40	
15	Thur	Independence Day		
16	Fri		41	
17	Sat	the second s	42	
18	Sun		1.1.1.1	
19	Mon	First Internal Test	43	
20	Tue	Current and and a	44	
21	Wed .		45	
22	Thur	1	46	
23	Fri	Tutorial Counselling	47	
24	Sat	Parent Teacher Association	48	
25	Sun	Mid-Semester Holidays		
26	Mon	and the second	12.00	
27	Tue	Gokulashtami		
28	Wed		1 A	
29	Thur		1	
30	Fri			
31	Sat	March March Land	1.1.1	
	a contractor	No. of Working Days	18	

_	SEPTEMBER 2013			
Date	Day	Events	No. of Working Days	
1	Sun		-	
2	Mon	Der malan initial	49	
3	Tue		50	
4	Wed		51	
5	Thur		52	
6	Fri	and the second second	53	
7	Sat	Alumni Association	54	
8	Sun			
9	Mon	Vinayagar Chathurthi	1 200 4	
10	Tue		55	
11	Wed		56	
12	Thur		57	
13	Fri	the state of the s	58	
14	Sat	TACK CARDING BOOM	10010	
15	Sun			
16	Mon	TO COMPARE ADDINING THE	59	
17	Tue		60	
18	Wed	and the second second second	61	
19	Thur		62	
20	Fri		63	
21	Sat		1000	
22	Sun			
23	Mon		64	
24	Tae		65	
25	Wed		66	
26	Thur	Constant and a second	67	
27	Fri	Tutorial Counselling	68	
28	Sat	and the second second second		
29	Sun			
30	Mon		69	
		No. of Working Days	21	

Dace	Day	OCTOBER 2013 Events	No. of Working Days
1	Tue		70
2	Wed	Gandhi Jeyanthi	10
3	Thur		71
4	Fri		72
5	Sat		73
6	Sun		111
7	Mon	II Internal Test	74
8	Tue		75
9	Wed	Constant sprant	76
10	Thur		77
11	Fri	and the second se	78
12	Sat	and the second	79
13	Sun	Saraswathi Pooja	
4	Mon	Vijaya Dhasami	100F
15	Tue -		80
16	Wed	Id-UI-zuha (Bakrid)	100.00
17	Thur	and an and a second	81
18	Fri	Tutorial Counselling	82
19	Sat	and the second	83
20	Sun	First Incompany was	1.1.1
21	Mon	A CONTRACTOR OF THE OWNER OWNER OF THE OWNER OF THE OWNER	84
22	Tue		85
23	Wed		86
15	Thur Fri		87
26	Sat		88
27	Sun		89
18	Mon	and the second se	-
9	Tue	Submission of CA Sheets	90
10	Wed	submission of CA sneets	91
11	Thur		92
-	T. MAR	Ma stand to m	
21.11		No. of Working Days	22

Date	Day	Events	No. of Working Days
1	Fri		
2	Sat	Deepavali	10.47
3	Sun	E Myres and a second second	
4	Mon	1	1
5	Tue		DY 2
6	Wed	Summative Exam Commences	
7	Thur	and the state of t	
8	Fei		
9	Sat	1 11 11 11 11 11 11 11 11	111.4
10	Sun	A PROVIDE A	
11	Mon	the second se	-
12	Tat	A Designed and a second s	
13	Wed	T. M. D. Standard Million of The	
14	Thur	Moharam	
15	Fri		
16	Sat	HIL OUTSY IS STOLED IN THE	
16 -	Sun	and estimated in the	
17	Mon		1.
19	The	30	
20	Wed		
21	Thur		1 . 01
22	Fri	in the second	1 (A 1 1
23	Sat		
24	Sun		14
25	Mon	The second se	
26	Tue	A STATE OF A	
27	Wed	1 a cales of 5 laborate	
28	Thur		
29	Fri		1.1.4
30	Set		
	100	No. of Working Days	NII

Date	Day	Events	No. of Working Days
1	Sun		
2	Mon	Could by an an and a second	122
3	Tue	in the second	12 F
4	Wed	and the second sec	11 (* ·
5	Thur	College Reopening	1
6	Fri	A THE REPORT OF A TRANSPORT	2
7	Sat	I In and the second second	11 23
8	Sun		1.00
9	Mon	Summative Exam Result Publication	3
10	Tat		-4
11	Wed		5
12	Thur	Concern a series of the	6
13	Fri		7
14	Set	A Design of the state of the second of the second	1.82
15	Sun	and the second s	1.38
16	Mon	Publishing of result for Retotalling & Revaluation	8
17	Tue	and the second se	9
18	Wed		10
19	Thur	LALS BROKENING	11
20	Fri		12
21	Sat		11.83
22	Sun	1000	1.18
23	Mon		13
24	Tue	the second se	14
25	Wed	Christmas	1.1
26	Thur	Supplementary Exam Commences	15
27	Fri	Tutorial Counselling	16
28	Sat	- THERE AND A CALLER ST	1.12
29	Sun		1.1.2
30	Mon	1.5 - 1 - 1 - 10	17
31	Tue	SURG Editors (C. G. Salar	18
	2	No. of Working Days	18

JANUARY 2014			
Date	Day	Events	No. of Working Days
1	Wed	New Year	
2	Thur		19
3	Fri	Meladi Nabi	
4	Sat	102 - 10 COM	20
5	Sun	Anna and an and an and an a	
6	Mon	Publishing of Supplementary	1.74
	a fair and a	Results	21
7	Tue		22
8	Wed		23
9	Thur		24
10	Fri	and the second sec	25
11	Sat	PTA Meeting	26
12	Sun	Mid-Semester Holidays	
13	Mon	Pogi	112
14	Tue	Pongal Festival	1 52 3
5	Wed	Thiruvalluvar Day	15
16	Thur	Uzhavar Thirunaal	14 1 1 1 1 1 1 1 1 1 1 1 1 1 1 1 1 1 1
17	Fri		11 12 0
8	Sat		11.1. 1
9	Sun		
20	Mon		27
21	Tue		28
22	Wed	and the second second second	29
23	Thur		30
4	Fri		31
25	Sat		
26	Sun	Republic Day	
27	Mon		32
28	Tue		33
29	Wed		34
10	Thur	The second concerning of	35
11	Fri	Tutorial Counselling	36
		No. of Working Days	18

(67)

Date	Day	Events	No. of Working Days
1	Sat	any cost -	
2	Sun	in the second	
3	Mon	Contraction of the later	37
4	Tue	and the second se	38
5	Wed	The second second second	39
	Thur	UNPART OF THE OWNER	40
7	Fri		41
8	Sat	Contraine 2 Lon Long-	1000
9	Sun		-
10	Mon	Linternal Test	42
11	Tue	and a state of the	43
12	Wed	D'Harrist and to search the	44
13	Thur	Level of Lawrence	45
14	Fri		46
15	Sat	Constanting of the	
16	Sun	Acceleration of the state of the	HT 8- 13
17	Mon		47
18	Twe	1.2.2.2.01	48
19	Wed		49
20	Thur		50
21	Fri		51
22	Sat	P1201 0 10 10	100
23	Sun	0	
24	Mon	Di Januari Da	52
25	Tue	and the second second	53
26	Wed		54
27	Thur		55
28	Fri	Tutorial Counse ling	56
14 14	5	No. of Working Days	20

MARCH 2014			
Date	Day	Events	No. of Working Days
1	Sat		
2	Sun	1.Semester	10 A
3	Mon		57
4	Te		58
5	Wed	Winds Winds	59
6	Thur	1012	60
7	Fri		61
8	Sat .	and the second s	E-0/ F
9	Sun	the book of the second s	101. 2.
10	Mon		62
11	Tue		63
12	Wed	- DEL	64
13	Thur	The Working	65
14	Pri .	2 MEATING MINING	66
15	Sat		
16	Sun		1
17	Mon		67
18	Tue	A CONTRACTOR OF	68
19	Wed	-17	69
20	Thur	C. Vest Wars	70
21	Fri		71
22	Sat	and the second se	
23	Sun	and succession	The let 1
24	Mon	II Internal Test	72
25	Tue	COLORADO COLO	73
26	Wed	1014	74
27	Thur	Distance in the second of the	75
28	Fri	Contral Valuation Common	76
29	Sat	Lanvert ~	7.9
30	Sun		1 . 8
31	Mon	Telugu New Year	1
A	100010000	No. of Working Days	21

Date	Day	Events	No. of Working Days
2	Tue Wed Thur		78 79 80
3 4	Fri		81
5 6	Sat Sun	Mar and a set of	82
7	Mon	123 10 10 10	83
8	Tee		1.1.1
9	Wed		84 85
10	Thur		86
12	Sat	and the second s	87
13	Sun	A119	
14	Mon	Tamil New Year	AT
15	Tue	Submission of CA Sheets	88
16	Wed		89 .
17	Thur		90
18	Fri	Good Friday	
19	Sat	10 B. 1	91
20	Sun		101
21	Mon	193	92
22	Tue		10.0
23	Wed	Halen Inches Merten	19.31
24	Thur		
25	Fri	ball terminial de	-
26	Sat		1.14
27	Sun		9/
28	Mon	Summative Exam Commences	
29	Tot	Central Valuation Commences	13
30	Wed	1 Paul Cardin Lot 1	1
		No. of Working Days	15

Annexure II

2) <u>1.3.1Alumni association</u>:

Our College organised the Alumni Association Meet on 6.9.14. Mrs.R.Priya, M.A., B.Ed., M.Phil., Assistant Professor in English, V.V.V College for Women, Virudhunagar was the guest of the function. She broached the audience by saying Alexander's quotes "I am indebted to my father for living, but to my teacher for living well" to eulogize the teachers. She recollected her memories during her college days. She said, "My teachers are my role model so as I am".

On 7.4.2015, twenty five alumnae students of 1987-1990 batches visited the college and cherished their memories after the completion of 25 years of education in our institution. They met the faculty and interacted with the students.

<u>1.3.2 Feedback from Parents (2014 – 2015)</u>

A feed back from parents was collected for the Academic year 2014-2015.

The parents were asked to state their opinion, for 16 statements by selecting the options under three heads namely **"good" "Satisfactory"** and **"Requires improvement"**. The parents were given options to select any one of the three options for these sixteen statements.

The options of parents were about:

- 1. Learning skills of students.
- 2. Skill development program.
- 3. Spoken language skill.
- 4. Students willingness to go for higher studies.
- 5. Utility of curriculum.
- 6. Ability of teaching staff.
- 7. Teacher-Student relationship.
- 8. Role of the college in getting employment opporunities.
- 9. Contribution of college towards students' discipline.
- 10. Role of the college in developing social awareness.
- 11. Drinking water Facilities.
- 12. Transport Facilities.
- 13. Classroom Facilities.
- 14. Library Facilities.
- 15. Canteen Facilities.
- 16. Hostel Facilities.

Findings:

The parents were much satisfied about:

- 1. Teacher Student relationship-97%
- 2. Students discipline-95%
- 3. Teaching Skill-95%

- 4. Role of the college in creating in Social Awareness-95%
- 5. Utility of curriculum 88%
- 6. Transport facilities 86%
- 7. Library Facilities 84%
- 8. Hostel Facilities-83%
- 9. Canteen Facilities 83%
- 10. Interest of students in higher Studies 82%
- 11. Classroom Facilities -79%
- 12. Employment Opportunities Provided- 74%
- 13. Skill development course 72%
- 14. Learning Skill of student 65%
- 15. Drinking water Facilities -60%
- 16. Spoken language skill 55%

The above analysis implies the opinion of the parents towards the facilities available, students - staff relationship and courses offered in the college.

Suggestions:-

- 1. Students strength in spoken language course must be increased.
- 2. Drinking water- outlets should be increased.
- 3. Learning skills can be enhanced through smart class, PowerPoint presentation and laptop usage.
- 4. Skill development Courses can be increased.
- 5. Innovative programs in career development, self employment and

Entrepreneurial development programs should be given more importance.

1.3.3 Feedback from Curriculum cell - By the students

Feed back on curriculam was collected from all the final year graduates and post graduates of all disciplines. The students were asked to rate the course on 7 parameters using 4 point scaling technique. The parameters were depth of course content, extent of coverage, relevance to real life situation, learning value, clarity and relevence of textual reading material, relevance of additional source material and the extend of effort required by the students.

Analysis and Findings:

4 point scaling technique was used for expressing the opinion of students on curriculum. For each parameter the students were asked to select anyone of the four options like 'Very Good', 'Good', Satisfactory', and 'unsatisfactory'. The scores given by the students were '4 marks' for 'Very Good' option, '3 marks' for 'Good', '2marks' for 'satisfactory' and '1 mark' for 'unsatisfactory' option. Accordingly the total score of all the 7 parameters were arrived out and the maximum score was calculated as 28(7x4). If the total score was greater than 21, then the result was considered as very good. If the score was 15 to 21 then the result was good, if the score was 8 to 14 then the result was satisfactory and if the total score was only 7 then the result was considered unsatisfactory.

Findings :

80 to 100 % of the students were very much satisfied with the curriculum and only minimum 7% of the students found certain papers on their major subjects as difficult, almost all the students found the curriculum apt and easy to follow. Efforts were taken for enriching the level of satisfaction towards the curriculum above 90%.

Suggesstions:

1. Recent trends, case studies should be incorporated in curriculum.

2. Use of educational technology like power point presentation by students, web based assignment should be extensively practised.

3. Students should be guided to refer e-books, e-journals and other net sources.

4. E-content development should be emphasised for each and every unit of the subjects in the curriculum.

5. Project work should be insisted for all the students.

6. Group discussion among students, paper presentation and seminars enable the students to understand the concepts easily.

7. Guest lectures must be increased to equip the students with the current trends.

8. Mentor teaching should be followed for problem oriented subjects.

1.4 Revision of syllabus:

1.4. To update the syllabi we revise the syllabi once in three years. Each department takes care to include recent trends, innovative ideas, and career and skill development programs in its curriculum. The Board of Studies meeting will be conducted by the respective department for the approval of syllabi. The Board is consisted of university nominee, subject experts and Alumnus. After the approval of the syllabi by the Board of studies the syllabi will be placed before the Academic Council Meeting. The members of the Academic council are the Principal, Dean of Academic affairs, Director of self financing course State Government Nominees, External Experts, Controller of Examinations .Heads of the Department, Senior Staff Members and Students' representatives. During the Academic year 2014-2015 the Academic Council Meeting was conducted on 13th April 2015. The syllabi of M.Sc., Physics, MCA and M.Phil Mathematics were approved by ACM and the revised syllabus came into effect from the academic year 2015-2016.

3) <u>2.2.12 Teaching and Learning Cell</u>

IQAC – Teaching and Learing cell of our college conducted monitoring and evaluating the teaching, learning process of individual faculty members for all the departments using 3 point scale parameters. 10 percent of final year students in each department were randomly selected by the panel members and they will evaluate our teaching faculties using the following criteria's.

1. <u>Subject Knowledge</u>: 95 % of the students feel our faculty member's subject knowledge was very good.

2. <u>Communication Skill: 80</u>% of the students reported that the Communications Skill among our teaching faculties was very good

3. <u>Methods – Tools used</u>: 85% of the students analysed the usage of OHP, PowerPoint, Smart Classroom and other tools used was very good.

4. <u>Coverage of Syllabus</u>: 85% of the students given covrage of syllabus by our faculties were very good.

5. <u>Punctuality</u>: Punctuality was reported as 90% as very good by the Students.

6. Functional Transparency: It was reported as 87% was very good.

7. Motivating the Students: Motivating the Students was reported as 85%.